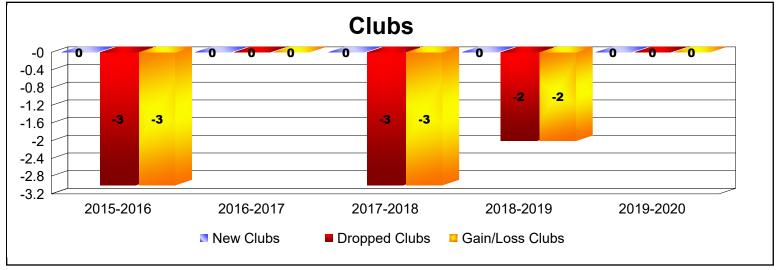
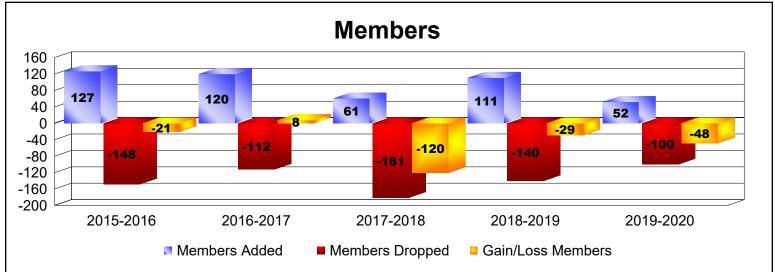
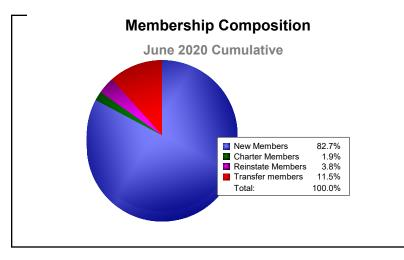
District 1 F

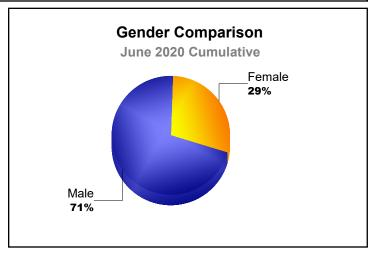
As of June 2020 Cumulative

Year	New Clubs	Dropped Clubs	Gain/ Loss Clubs	New Members	Charter Members	Reinstate Members	Transfer Members	Total Member Added	Total Members Dropped	Gain/ Loss Members
2015-2016	0	-3	-3	98	7	14	8	127	-148	-21
2016-2017	0	0	0	114	0	3	3	120	-112	8
2017-2018	0	-3	-3	43	0	10	8	61	-181	-120
2018-2019	0	-2	-2	77	10	5	19	111	-140	-29
2019-2020	0	0	0	43	1	2	6	52	-100	-48
Average	0	-2	-2	75	4	7	9	94	-136	-42









MBR0065 Page 1 of 1 7/7/2020 3:39:11AM